



Performance

- ◆ -5°C to 50°C accuracy: 0.1°C
- ◆ -40°C to 125°C accuracy: 0.5°C
- ◆ Very low power consumption
- ◆ Operates from 2.2V to 3.6V
- ◆ time constant 4 second typical in air
- ◆ Fast conversion time 8.22ms typical

Features

- ◆ 20-pin Xplained Pro compatible connector
- ◆ I²C interface
- ◆ Xplained Pro hardware identification chip
- ◆ Atmel Studio 6 Project available for download
- ◆ μC C code available for download
- ◆ 24/16 bit resolution for temperature
- ◆ Parameters stored on chip

MEAS TEMPERATURE SYSTEM SENSOR (TSYS01) XPLAINED PRO BOARD

Digital Temperature
Digital Component Sensor (DCS) Development Tools

The Temperature System Sensor (TSYS01) Xplained Pro provides the necessary hardware to interface the TSYS01 digital temperature sensor to any system that utilizes Xplained Pro compatible expansion ports configurable for I²C communication. The TSYS01 sensor is a self-contained temperature sensor that is fully calibrated during manufacture. The sensor can operate from 2.2V to 3.6V. The TSYS01 has a low power stand-by mode for power-sensitive applications.

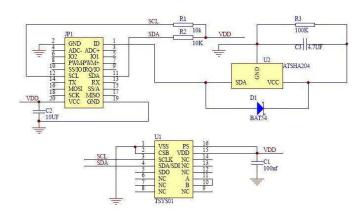
Refer to the TSYS01 data sheet for detailed information regarding operation of the IC:

http://www.te.com/usa-en/product-G-NICO-018.html

Specifications

- ◆ Measures temperature from -40°C to 125°C
- ◆ I²C communication
- ◆ Fully calibrated
- ◆ Fast response time
- ◆ Very low power consumption

Schematic

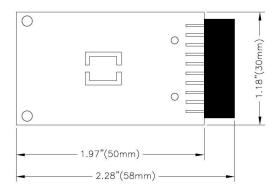


Connector Pin Assignments (I²C Communications)

System Plug

Connector JP1						
Pin No.	Signal	Description	Pin No.	Signal	Description	
1	ID	Hardware identification	11	SDA	TWI Serial Data	
2	GND	Ground	12	SCL	TWI Serial Clock	
3	N/C	Not Connected	13	N/C	Not Connected	
4	N/C	Not Connected	14	N/C	Not Connected	
5	N/C	Not Connected	15	N/C	Not Connected	
6	N/C	Not Connected	16	N/C	Not Connected	
7	N/C	Not Connected	17	N/C	Not Connected	
8	N/C	Not Connected	18	N/C	Not Connected	
9	N/C	Not Connected	19	GND	Ground	
10	N/C	Not Connected	20	Vdd	Power Supply	

Dimensions (mm)



Detailed Description

I²C Interface

The peripheral module can interface to the host being plugged directly into an Xplained Pro extension port (configured for I²C) through connector JP1.

External Control Signals

The IC operates as an I²C slave using the standard 2 wire I²C connection scheme. The IC is controlled either by the host (through the Xplained Pro connector). In cases where one or more of the SCL and SDA signals are driven from an external source, 10k resistors R1, R2 provide pull-up. However, this also increases the apparent load to the external driving source. If the external source is not capable of driving these loads (10k), they should be removed.

Reference Materials

The complete software kit is available for download at: Link to TSYS01_CPROJ.zip

Digital Temperature DCS Development Tools

Drivers & Software


Detailed example software and drivers are available that execute directly without modification on a number of development boards that support an integrated or synthesized microprocessor. The download contains several source files intended to accelerate customer evaluation and design. The source code is written in standard ANSI C format, and all development documentation including theory/operation, register description, and function prototypes are documented in the interface file.

Functions Summary

Enumerations					
enum	tsys01_address { tsys01_i2c_address_csb_1, tsys01_i2c_address_csb_0 }				
enum	tsys01_status { tsys01_status_ok, tsys01_status_no_i2c_acknowledge, tsys01_status_i2c_transfer_error, tsys01_status_crc_error }				
Functions					
void	tsys01_init (void)				
	Configures the SERCOM I2C master to be used with the tsys01 device.				
void	tsys01_set_address (enum tsys01_address address)				
	Configures TSYS01 I2C address to be used depending on HW configuration.				
bool	tsys01_is_connected (void)				
	Check whether TSYS01 device is connected.				
enum					
tsys01_status	tsys01_reset (void)				
	Reset the TSYS01 device.				
enum					
tsys01_status	tsys01_read_temperature (float *)				
	Reads the temperature ADC value and compute the degree Celsius one.				
Enumerations					
enum	tsys01_address { tsys01_i2c_address_csb_0, tsys01_i2c_address_csb_1 }				
enum	tsys01_status { tsys01_status_ok, tsys01_status_i2c_transfer_error }				

Project Setup

This project is based on ATSAMD20J18 board with Measurement Specialties Xplained Pro extension board connected to EXT1 pad as shown on figure below.



Running the Application

- 1. Download the TSYS01 Xplained Pro example package on TE Website
- 2. Decompress the archive file
- 3. Open the .cproj project file with Atmel Studio 6
- 4. You will now be able to build the TSYS01 example project 🕮
- 5. Finally, run the build result on your Xplained Pro Board 🕨

Application Code

This section is intended to provide a basic example of functionality.

```
* \file main.c
* \brief TSYS01 temperature monitoring application file
* Copyright (c) 2014 Measurement Specialties. All rights reserved.
#include <asf.h>
float temperature;
int main (void)
{
           enum tsys01_status status;
           float last_temperature = 0;
           float variation = 0;
           system_init();
           delay_init();
           // Configure device and enable
           tsys01_init();
           // Set address
           tsys01_set_address(tsys01_i2c_address_csb_0);
           if( !tsys01_is_connected() )
                     return -1;
           // Reset TSYS01
           status = tsys01_reset();
           if( status != tsys01_status_ok)
                     return -1;
           // Monitor temperature every 500ms
```

Digital Temperature DCS Development Tools

```
while (1) {
           status = tsys01 read temperature(&temperature);
           if( status != tsys01_status_ok)
                      return -1;
           variation += temperature - last_temperature;
           // Look for significant temperature variation
           if ( variation >= 0.5 ) {
                      // Yes, so turn LED on.
                      port_pin_set_output_level(LED_0_PIN, LED_0_ACTIVE);
                      variation = 0:
           } else if ( variation \leftarrow -0.5 ) {
                      // No, so turn LED off.
                      port_pin_set_output_level(LED 0 PIN, LED 0 INACTIVE);
                      variation = 0:
           delay ms(500);
           last_temperature = temperature;
}
```

Ordering Information

Description	Part Number
MEAS TSYS01 XPLAINED PRO BOARD	DPP201A000

Permission is hereby granted, free of charge, to any person obtaining a copy of this software and associated documentation files (the "Software"), to deal in the Software without restriction, including without limitation the rights to use, copy, modify, merge, publish, distribute, sublicense, and/or sell copies of the Software, and to permit persons to whom the Software is furnished to do so, subject to the following conditions: The above copyright notice and this permission notice shall be included in all copies or substantial portions of the Software.

THE SOFTWARE IS PROVIDED "AS IS", WITHOUT WARRANTY OF ANY KIND, EXPRESS OR IMPLIED, INCLUDING BUT NOT LIMITED TO THE WARRANTIES OF MERCHANTABILITY, FITNESS FOR A PARTICULAR PURPOSE AND NONINFRINGEMENT. IN NO EVENT SHALL THE AUTHORS OR COPYRIGHT HOLDERS BE LIABLE FOR ANY CLAIM, DAMAGES OR OTHER LIABILITY, WHETHER IN AN ACTION OF CONTRACT, TORT OR OTHERWISE, ARISING FROM, OUT OF OR IN CONNECTION WITH THE SOFTWARE OR THE USE OR OTHER DEALINGS IN THE SOFTWARE.

te.com/sensorsolutions

Measurement Specialties, Inc., a TE Connectivity company.

MEAS, Measurement Specialties (logo), TE Connectivity and TE connectivity (logo) are trademarks. All other logos, products and/or company names referred to herein might be trademarks of their respective owners.

The information given herein, including drawings, illustrations and schematics which are intended for illustration purposes only, is believed to be reliable. However, TE Connectivity makes no warranties as to its accuracy or completeness and disclaims any liability in connection with its use. TE Connectivity's obligations shall only be as set forth in TE Connectivity's Standard Terms and Conditions of Sale for this product and in no case will TE Connectivity be liable for any incidental, indirect or consequential damages arising out of the sale, resale, use or misuse of the product. Users of TE Connectivity products should make their own evaluation to determine the suitability of each such product for the specific application.

© 2016 TE Connectivity Ltd. family of companies All Rights Reserved.

PRODUCT SHEET

MEAS France SAS, a TE Connectivity company. Impasse Jeanne Benozzi CS 83 163 31027 Toulouse Cedex 3, FRANCE Tel:+33 (0) 5 820 822 02 Fax: +33 (0) 5 820 821 51 customercare.tlse@te.com